## This Manual is provided by



# Someone who wanted to help you repair your equipment scanned this manual.

If you would like to help us put more manuals online support us.

Supporters of CBTricks.com paid for the hosting so you would have this file.

CBTricks.com is a non-commercial personal website was created to help promote the exchange of service, modification, technically oriented information, and historical information aimed at the Citizens Band, GMRS (CB "A" Band), MURS, Amateur Radios and RF Amps.

CBTricks.com is not sponsored by or connected to any Retailer, Radio, Antenna Manufacturer or Amp Manufacturer, or affiliated with any site links shown in the links database. The use of product or company names on my web site is not endorsement of that product or company.

If your company would like to provide technical information to be featured on this site I will put up on the site as long as I can do it in a non-commercial way.

The site is supported with donation from users, friends and selling of the Galaxy Service Manual CD to cover some of the costs of having this website on the Internet instead of relying on banner ads, pop-up ads, commercial links, etc. to pay my costs. Thus I do not accept advertising banners or pop-up/pop-under advertising or other marketing/sales links or gimmicks on my website.

ALL the money from donations is used for CBTricks.com I didn't do all the work to make money (I have a day job). I all didn't do all this work for someone else to make money also, for example the ebay CD sellers.

All Trademarks, Logos, and Brand Names are the property of their respective owners. This information is not provided by, or affiliated in any way with any radio or antenna Manufacturers.

Thank you for any support you can give.



## Photofact®



TRADE NAME: Monitoradio Model TG-l

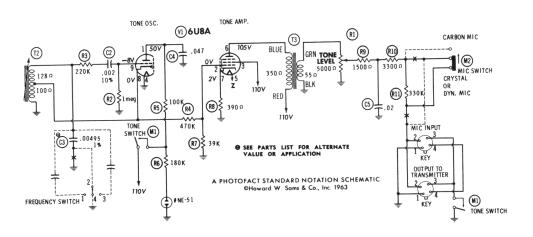
SUPPLIER:

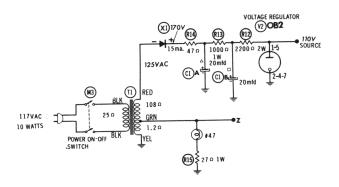
Regency Electronics, Inc. 7900 Pendleton Pike, Indianapolis, Ind.

TYPE SET: 2 Tube Tone Generator

POWER SUPPLY: 110 - 120 Volts AC, 60 Cycles

10 Watts, .1 Amp. @ 117VAC RATING:



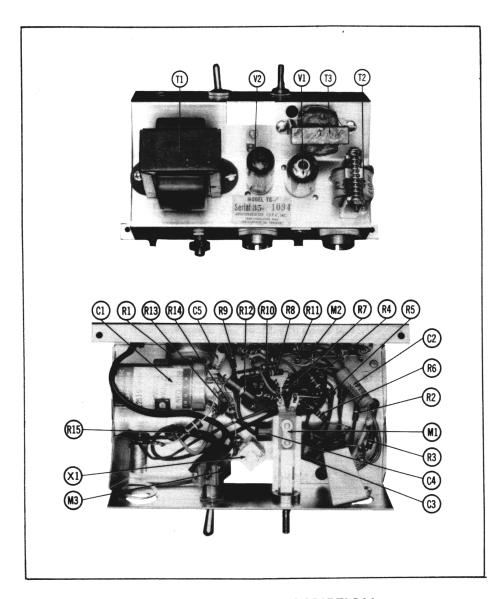


Pin	<b>V</b> 1	V2			
No.	6 U8 A	OB2			
1	†100K	†3200 Ω			
2	39K	0 Ω			
3	†3200 Ω	NC			
4	FIL	0 Ω			
5	FIL	†3200 Ω			
6	†3550 Ω	NC			
7	390 ₪	0 0			
8	100 Ω				
9	1 meg				

ALL READINGS MADE WITH TONE SWITCH ON.

† MEASURED FROM OUTPUT OF X1.

NC NO CONNECTION



## PARTS LIST AND DESCRIPTION

#### WIRING DATA

General-use Unshielded Hook-up Wire	ors
8524 (Stranded) Available in 12	
Power Cord	) - 6 Ft.
17109 (Plastic) or 17129 (Rubber	) - 9 Ft.
Power Cord (Interlock Type)	

#### **TUBES**

	◆ AMPEREX	<ul> <li>GENERAL ELECTRIC</li> </ul>	•	RCA	<ul> <li>RAYTHEON</li> </ul>	•	SYLVANIA +	
ITE				ITEM USE			TYPE	
Vl	Tone OscTone Amp. 6U8A			V2	Voltage Regulator		OB2	

#### POWER RECTIFIERS & SIGNAL DIODES

				RECTIFIERS		NOTES	
No.	MEASURED CURRENT	ORIGINAL Part or Type No.	MALLORY PART No.	RCA PART No.	SARKES TARZIAN PART No.		
<b>X</b> 1	. 015A	1263A †	A200*	1N3194 *	50A †	HV Rectifier † Selentum * Silicon	

#### **ELECTROLYTIC CAPACITORS**

				EEE CIRCO		. , , , , , , , , , , ,	•					
	RATING		REPLACEMENT DATA									
No.	CAP.	VOLT.	Monitoradio PART No.	AEROVOX PART No.	CORNELL- DUBILIER PART No.	GENERAL ELECTRIC PART No.	MALLORY PART No.	PYRAMID PART No.	SPRAGUE PART No.			
	▲ 20 ■ 20	250 250	> 300-773-1	AFH2-26	B0210	XC2~13	FP217	TMD2235	TV L-2515			

## PARTS LIST AND DESCRIPTION (CONTINUED)

#### FIXED CAPACITORS

			REPLACEMENT DATA						
No.	RATING	REMARKS	AEROVOX PART No.	CENTRALAB PART No.	CORNELL- DUBILIER PART No.	ELMENCO PART No.	MALLORY PART No.	SPRAGUE PART No.	
C2 C3 C4 C5	.002 10% 600V .00495 1% .047 200V .02 100V	Note 1	BE6D2 P288N-047 P288N-02	DD-182 DD-503 DD-203	PM6D2 PM2S47 PM2S2	6DP-1-202 4DP-3-473 1DP-1-203	PVC -622 PVC -2147 PVC -212	6TM -D20 2TM -S47 2TM -S20	

Note 1. Factory Selected for 1500 CPS (.00775 1% for 1200 CPS, .0034 1% for 1800 CPS).

#### CONTROLS

#### All wattages 1/2 watt, or less, unless otherwise listed.

	USE			REPLACEMENT DATA						
No.		RESIST- ANCE	Monitoradio PART No.	CENTRALAB PART No.	CLAROSTAT PART No.	CTS-IRC PART No.	MALLORY PART No.			
Rl	Tone Level	5000Ω		ASF5-502-U						

#### **RESISTORS**

#### All wattages 1/2 watt, or less, unless otherwise listed.

				3 , - ,	<u> </u>				
		R	REPLACEMENT DATA						
No.	RATING	IRC PART No.	WORKMAN PART No.	REMARKS					
R2 R3 R4	lmeg 220K 470K		P						
R5 R6	100K 180K								
R7 R8	39K 390Ω								

		REPLACEMENT DATA						
No.	RATING	IRC PART No.	WORKMAN PART No.	REMARKS				
R9 R10 R11 R12 R13 R14 R15	1500Ω 3300Ω 330K 2200Ω 2W 1000Ω 1W 47Ω 27Ω 1W							

#### TRANSFORMER (POWER)

				REPLACEMENT DATA						
No.		RATING	Monitoradio			THORDARSON		NOTES		
	PRI.	SEC. 1	PART No.	PART No.	PART No.	PART No.	PART No.			
Tl	117VAC (a) .1A	130 VAC@ . 015 ADC Tap@6. 3VAC@ . 46 A	300-272							

#### TRANSFORMER (TONE)

Γ					REPLA				
	TEM No.			Monitoradio	MERIT		THORDARSON	TRIAD PART No.	NOTES
		PRI.	SEC.	PART No.	PART No.	PART No.	PART No.	PARI No.	
Г	T2	1.1	1	57013-6					

#### TRANSFORMER (AUDIO OUTPUT)

							,	
				REPLA				
	TEM IMPEDANCE No.		Monitoradio	Merit	Stancor	Thordarson	Triad	NOTES
	PRI.	SEC.	PART No.	PART No.	PART No.	PART No.	PART No.	
Т3	5000Ω	520Ω	300-720					

#### **MISCELLANEOUS**

ITEM No.	PART NAME	Monitoradio PART No.	NOTES
M1	Switch	(3004)	Tone Mic (SPDT Slide Type) Power Cn-Off (DPDT Toggle Type)
M2	Switch	(SS32)	
M3	Switch	(20902-DN)	

#### **CABINETS & CABINET PARTS**

#### (When Ordering Cabinets & Cabinet Parts, Specify Model, Chassis & Color)

NAME	PART NO.	DESCRIPTION
Knob Cabinet	S-453-29 500-397-1	Black