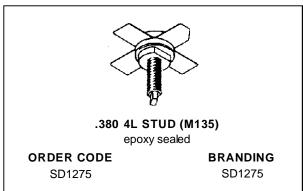
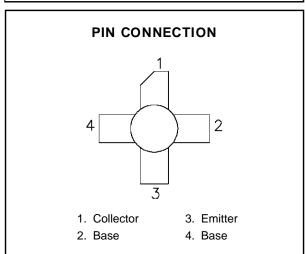


SD1275

RF & MICROWAVE TRANSISTORS VHF MOBILE APPLICATIONS

- 160 MHz
- 13.6 VOLTS
- COMMON EMITTER
- Pout = 40 W MIN. WITH 9.0 dB GAIN





DESCRIPTION

The SD1275 is a 13.6 V Class C epitaxial silicon NPN planar transistor designed primarily for VHF communications. The SD1275 utilizes an emitter ballasted die geometry to withstand severe load mismatch conditions.

ABSOLUTE MAXIMUM RATINGS $(T_{case} = 25^{\circ}C)$

Symbol	Parameter	Value	Unit
V _{CBO}	Collector-Base Voltage	36	V
V _{CEO}	Collector-Emitter Voltage	16	V
V _{CES}	Collector-Emitter Voltage	36	V
VEBO	Emitter-Base Voltage	4.0	V
Ic	Device Current	8.0	А
P _{DISS}	P _{DISS} Power Dissipation		W
TJ	T _J Junction Temperature		°C
T _{STG}	T _{STG} Storage Temperature		°C

THERMAL DATA

R _{TH(j-c)} Junction-Case Thermal Resistance	1.2	°C/W
---	-----	------

June 1993 1/4

ELECTRICAL SPECIFICATIONS $(T_{case} = 25^{\circ}C)$

STATIC

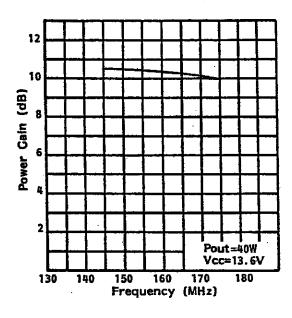
Symbol	Test Conditions	Value			Unit		
Symbol	rest Conditions		Min.	Тур.	Max.		
BVces	I _C = 15mA	$V_{BE} = 0mA$		36	_	_	V
BVCEO	I _C = 50mA	$I_B = 0mA$		16	_	_	V
BV _{EBO}	I _E = 5mA	$I_C = 0mA$		4.0	_		V
I _{CBO}	V _{CB} = 15V	$I_E = 0mA$		_	_	5	mA
hFE	V _{CE} = 5V	I _C = 250mA		20	_	_	_

DYNAMIC

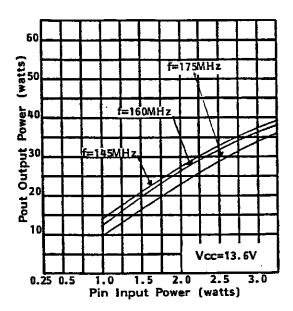
Symbol Test Conditions		Value			Unit		
Symbol		rest conditions			Тур.	Max.	Oiiit
Pout	f = 160 MHz	$P_{IN} = 5.0 W$	$V_{CE} = 13.6 \text{ V}$	40	_		W
G _P	f = 160 MHz	$P_{IN} = 5.0 W$	$V_{CE} = 13.6 \text{ V}$	9	_		dB
Сов	f = 1 MHz	V _{CB} = 15 V		_	95	_	pF

TYPICAL PERFORMANCE

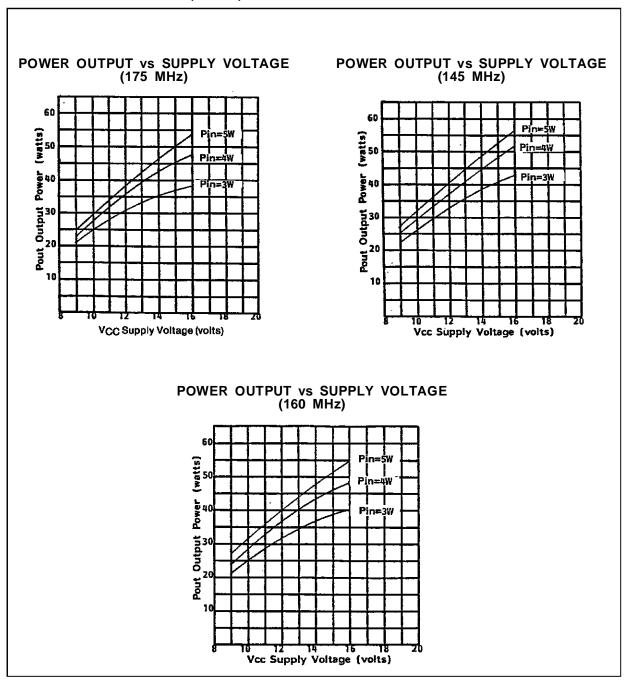
POWER GAIN vs FREQUENCY



POWER OUTPUT vs POWER INPUT



TYPICAL PERFORMANCE (cont'd)

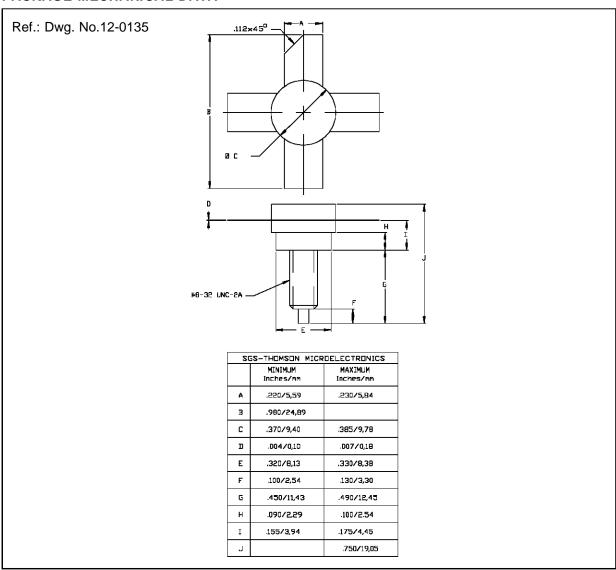


IMPEDANCE DATA

FREQ.	Z _{IN} (Ω)	Z _{CL} (Ω)
160 MHz	1.0 + j 0.4	2.3 + j 0.1

 $P_{IN} = 3.0 \text{ W}$ $V_{CE} = 12.5 \text{ V}$

PACKAGE MECHANICAL DATA



Information furnished is believed to be accurate and reliable. However, SGS-THOMSON Microelectronics assumes no responsability for the consequences of use of such information nor for any infringement of patents or other rights of third parties which may results from its use. No license is granted by implication or otherwise under any patent or patent rights of SGS-THOMSON Microelectronics. Specifications mentioned in this publication are subject to change without notice. This publication supersedes and replaces all information previously supplied. SGS-THOMSON Microelectronics products are not authorized for use as critical components in life support devices or systems without express written approval of SGS-THOMSON Microelectonics.

© 1994 SGS-THOMSON Microelectronics - All Rights Reserved

SGS-THOMSON Microelectronics GROUP OF COMPANIES

Australia - Brazil - France - Germany - Hong Kong - Italy - Japan - Korea - Malaysia - Malta - Morocco - The Netherlands - Singapore - Spain - Sweden - Switzerland - Taiwan - Thailand - United Kingdom - U.S.A

